# Welcome to Year 2





### **Main Aims**

- To help your child make a smooth transition between Year 1 and 2
  - To inform you about routines and expectations throughout Year 2
  - To give suggestions for how you could support your child in their learning



#### **Safeguarding**

Under the Education Act 2002 (section 175), schools must "make arrangements to safeguard and promote the welfare of children".

We will endeavour to provide a safe and welcoming environment where children are respected and valued.

Schools and their staff are an important part of the wider safeguarding system for children.

Safeguarding and promoting the welfare of children is defined for the purposes of this guidance as:

- protecting children from maltreatment
- preventing impairment of children's health or development
- ensuring that children grow up in circumstances consistent with the provision of safe and effective care
- taking action to enable all children to have the best outcomes



If you have any concerns about safeguarding or the welfare of any pupil at our school, you can talk with any member of school staff. We also have key contacts who lead on Safeguarding.

#### Safeguarding Single Point of Contact (SPOC)



<u>Andy Lyons</u> - Headteacher Designated Safeguarding Lead Prevent Lead



Emma Davies – SENDCo
Deputy Designated Safeguarding
Lead Domestic Abuse Lead

A Single Point of Contact (SPOC) is a person serving as the coordinator or focal point of information concerning Safeguarding, including PREVENT issues. A SPOC is used in many cases where information is time-sensitive and accuracy is important.

Andy Lyons is the Single Point of Contact
In his absence contact Amanda Christophi
or Emma Davies



<u>Duncan Milner</u> Online Safety Lead



Amanda Christophi
Assistant Headteacher
SENDCo
Designated Safeguarding Lead



<u>Christian O'Brien</u> Governor Safeguarding Lead

#### Staff in Year 2

2RW - Seacole Class

Class teacher: Mrs Wilding

TAs: Mrs Fewtrell,

Mrs Walker, Miss Maz









2HI - Nightingale Class Class teacher: Miss Ismail TAs: Mrs Freeland, Miss Maz









TA: Mrs Chakravarty









#### Staff in Year 2



Mrs Walker - PPA cover, support



Mrs McCracken - Pupil Premium



Mrs Brooker - Every Child Counts



Mrs Todisco - Every child a Reader



Mrs Firth - Music teacher

#### A year in Year 2

AUTUMN 1 Journeys around the UK

**AUTUMN 2** Fire, Fire

SPRING 1 Nurses SPRING 2
Sensational
Safari

**SUMMER 1 Memory Box** 

SUMMER 2
Seasides

There will be more information on the school website under class pages. This will give you more detail about the activities your child will take part in.



#### A day in Year 2

Every day will be slightly different but an average day may include:




## Resources

Your child does not need to bring in any stationary or a pencil case.

All resources needed will be provided by school.

Please make sure your child is not bringing in any toys or other objects from



#### Spellings and Mental Maths

- □ Each term, your child will bring home sheets with mental maths and spelling. The sheet will contain the mental maths and spellings for the whole term.
- □ During the Monday session, children listen to the words/questions being called out (in a mixed order) and write them down in a list in their book.
- ☐ The sheet is dated so you know which list to learn each week.

D	af	e
_	S	

I know the 2 x table

0x2=0

1x2=2

2x2=4

. . .

3x2=6

4x2 = 8

5x2=10

6x2=12

7x2=14

8x2=16

9x2=18

10x2=20

#### **Date**

ay words

replay

delay

delayed

played

spray

saying


paying

praying

#### Homework - Class Dojo



- ☐ Homework will be set on Class Dojo on a Thursday and will need to be in by Tuesday. We will be monitoring and keeping a record of completed homework.
- □ The objectives are linked to the work being carried out in class for that week or the following week. This could be for Numeracy, Literacy or topic lessons.
- □ Children can present their work in any way to show they have met the objective. This can be through photos, posters, leaflets, collages etc.







## Reading Books



- Reading books are changed on a Friday.
- ☐ Reading diaries will be collected every Friday and a record kept when they have read at home.
- Children will need to bring their reading book to school EVERYDAY.
- ☐ In year 2, we look more at developing reading comprehension skills children's understanding of what they have read. Are children able to retell events and infermeaning from the text?
- Please aim to listen to your child read at least 3 times a week.
- ☐ We greatly appreciate your support with hearing your child read regularly at home and discussing what has been read.





- □ Children will need plain jogging bottoms and a sweatshirt as well as indoor P.E. kit and trainers/plimsolls to make the most of these sessions.
- ☐ Please include a spare pairs of socks (especially if wearing tights).
- ☐ All jewellery will need to be removed and hair tied up.
- □ We are unable to remove or insert earrings. Please ensure earrings are removed at home. We are not able to tape earrings.
- ☐ Children should also have their P.E. kit in school all week as these days may change.
- □ Please make sure that everything, including uniform, is clearly named.



## Uniform



#### **Our Uniform is:**

- Grey/black trousers, shorts or skirt.
- White polo top
- V Neck burgundy jumper or cardigan
- Blue checked summer dress
- Suitable black school shoes
- No nail varnish or jewellery except stud earrings.

## Phonics

□ Children participate in daily phonic or spelling sessions. This helps to build upon their knowledge gained throughout year 1.
 □ Phonics helps to improve and develop children's reading and writing skills.

Below are some useful website with resources and a video of how to correctly pronounce all sounds.

https://www.phonicsplay.co.uk/ http://www.letters-and-sounds.com/ https://www.youtube.com/watch?v=UCI2mu7URBc

## Handwriting

□Revision of letter formation from year 1.
□Learning how to join their writing.


# Meeting the Needs of the Children

We have high expectations of all pupils and want all to reach their full potential.

Tasks are differentiated to meet children's needs either by task, by level of support or by expected outcome.



# Assessment







## Assessment FOR learning

Assessment is an ongoing process.

Throughout every lesson, the teacher will be assessing where the children are in their learning. This assessment will help the teacher to adapt the lesson as needed or feed into future planning to enable children's needs to be met.





### Assessment OF learning

It is necessary at certain times for assessment to take place in the form of tests. This enables teachers to check children's progress, particularly at the end of a unit of work or school year.

Although Year 2 no longer have to administer the Year 2 SAT papers, the children will carry out end of topic/term tests.





### How to help at home

□ Daily reading – Please watch the videos on the school website to support your child when reading at home.

<u>https://www.hampton-</u> <u>hargate.peterborough.sch.uk/page/?title=Curriculum&pi</u> d=81

https://home.oxfordowl.co.uk/ Free eBook library

- □Phonics practise at home including 'real' and 'nonsense' words.
- □Times Tables Rock Stars/Numbots children will have a username and password.



### How to help at home

There are lots of different websites that can be used to support learning.

https://www.topmarks.co.uk/

https://www.bbc.co.uk/bitesize/levels/z3g4d2p

https://www.educationquizzes.com/ks1/

http://www.primaryhomeworkhelp.co.uk/





# Thank you!

If you have any questions, please speak to a member of the Year 2 team.

